



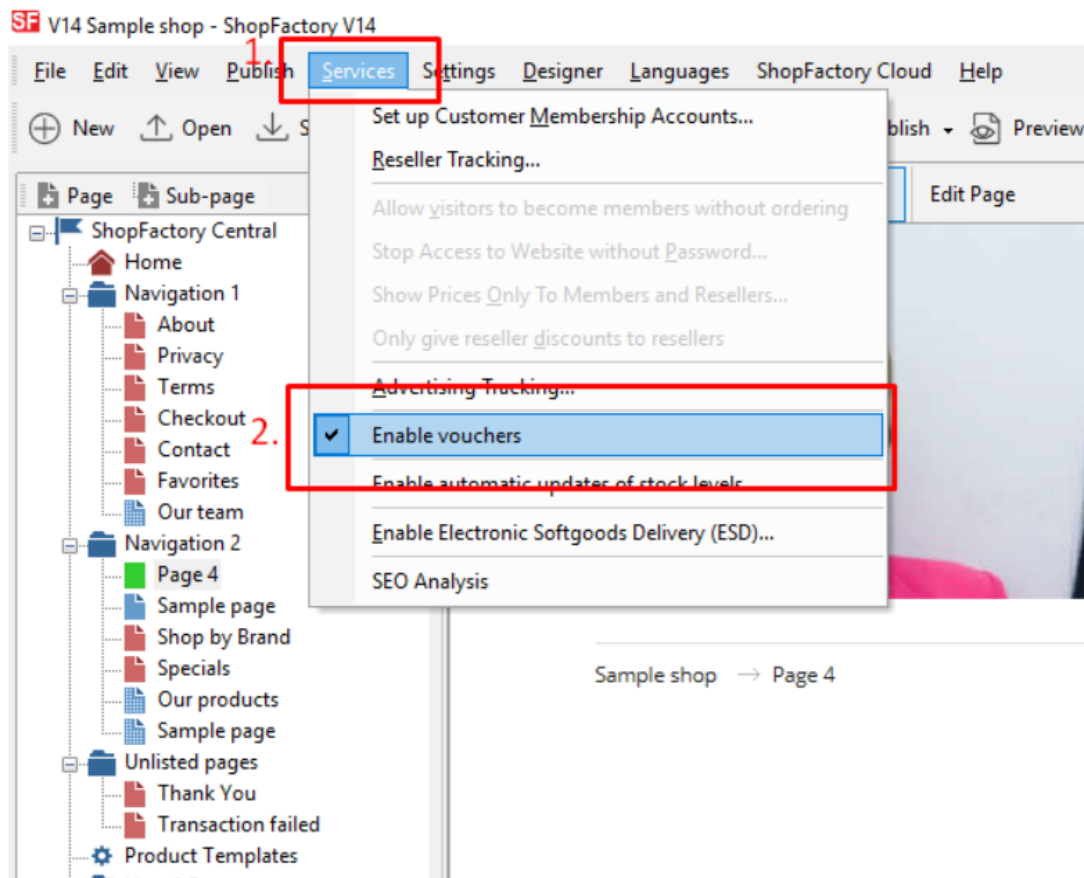
Set up a "Free Shipping" discount code with Marketing Voucher

ShopFactory Support - 2021-09-13 - Discount Functions

You can now setup a voucher code that will give your customer the ability to get a free shipping option, You must have a ShopFactory Cloud account (paid subscription) to be able to use this feature.

In ShopFactory:

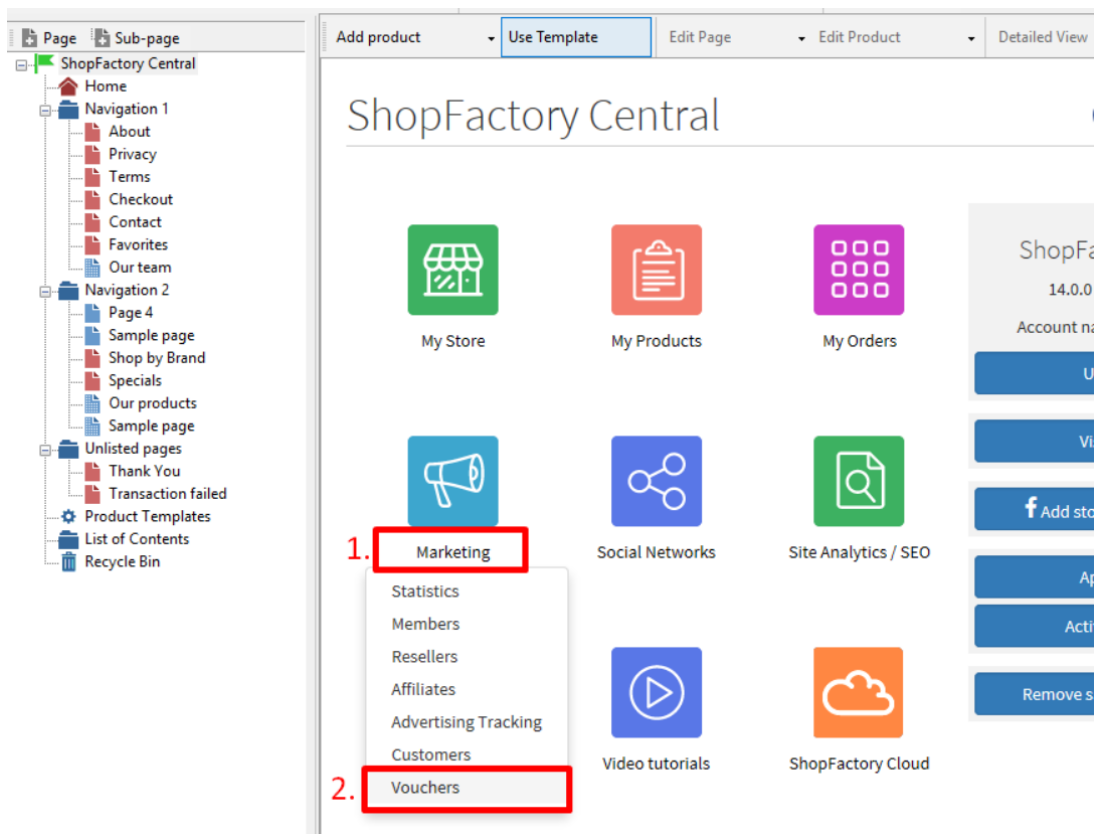
- Enable voucher feature under **Services** menu



- Save and publish your shop

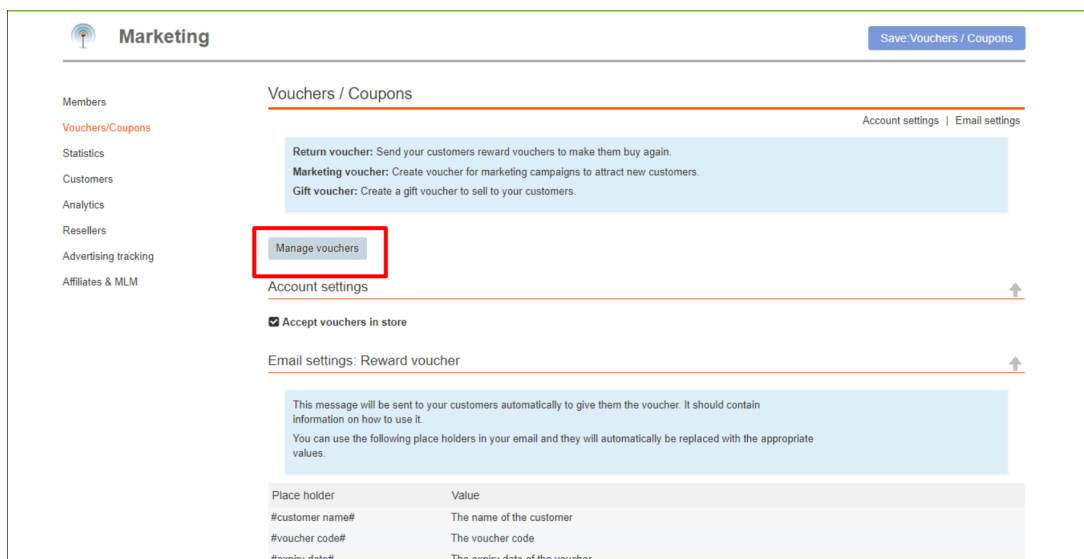
SF Cloud Settings:

- In your shop, click on **SF Cloud** in **SF Central page**
- Click **Marketing** -> **Vouchers**



- You will be redirected to SF Cloud interface,
<https://app.santu.com/buynow/marketing/vouchers?toffset=28800>

- Click **Manage Vouchers**, <https://app.santu.com/buynow/voucher/list>



- Click the "Add" button and then select **Marketing Voucher**,
<https://app.santu.com/buynow/voucher/add/type/marketing>

- Under **Discount type**, select -> **Free shipping**



Marketing voucher

[Publish](#)[Save](#)[Overview](#)

Overview

Select how the discount should be calculated.

Discount type :

Reduce Price by the following percentage

Reduce Price by the following amount

Free shipping

Additional settings

- Click **Publish** to create/update this marketing voucher
- Place a test order in your shop and test the promo code to see if you get free shipping